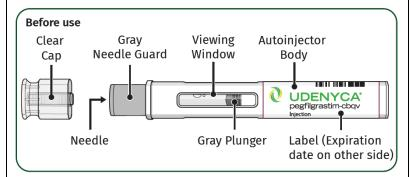
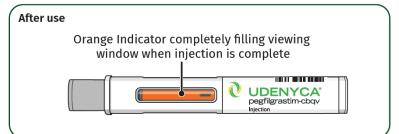
INSTRUCTIONS FOR USE UDENYCA® (yoo-den-i-kah) (pegfilgrastim-cbqv) injection, for subcutaneous use Single-Dose Prefilled Autoinjector

Guide to parts





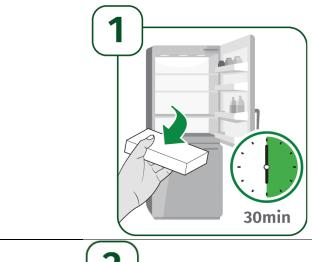
Storing the UDENYCA prefilled autoinjector

- Store UDENYCA prefilled autoinjector in the refrigerator between 36°F to 46°F (2°C to 8°C).
- Keep the UDENYCA prefilled autoinjector in the original carton to protect from light.
- Do not freeze UDENYCA.
 - If UDENYCA is accidentally frozen, allow the prefilled autoinjector to thaw in the refrigerator before injecting.
 - Throw away (dispose of) any UDENYCA prefilled autoinjectors that have been frozen more than 1 time.
- Throw away (dispose of) any UDENYCA prefilled autoinjectors that have been left out at room temperature for more than 48 hours.
- Keep the UDENYCA prefilled autoinjector out of the reach of children.

Using the UDENYCA prefilled autoinjector

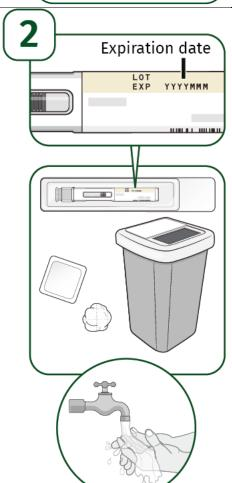
- It is important that you do not try to give the injection unless you or your caregiver has received training from your healthcare provider.
- Only adults can self-inject UDENYCA with the prefilled autoinjector.
- Make sure that the name UDENYCA appears on the carton and prefilled autoinjector label.
- Check the carton and prefilled autoinjector label to make sure the dose strength is 6 mg/0.6 mL.
- You should not inject a dose of UDENYCA to children weighing less than 45 kg from an UDENYCA prefilled autoinjector. A dose less than 0.6 mL (6 mg) cannot be accurately measured using the UDENYCA prefilled autoinjector.
- **Do not** use a prefilled autoinjector after the expiration date on the label.
- Do not shake the prefilled autoinjector.
- **Do not** remove the clear cap from the prefilled autoinjector until you are ready to inject.
- **Do not** use the prefilled autoinjector if the carton is open or damaged.
- **Do not** use a prefilled autoinjector if it has been dropped on a hard surface. The prefilled autoinjector may be broken even if you cannot see the break. Use a new prefilled autoinjector.

Call your healthcare provider if you have any questions.



Take the UDENYCA carton out of the refrigerator.

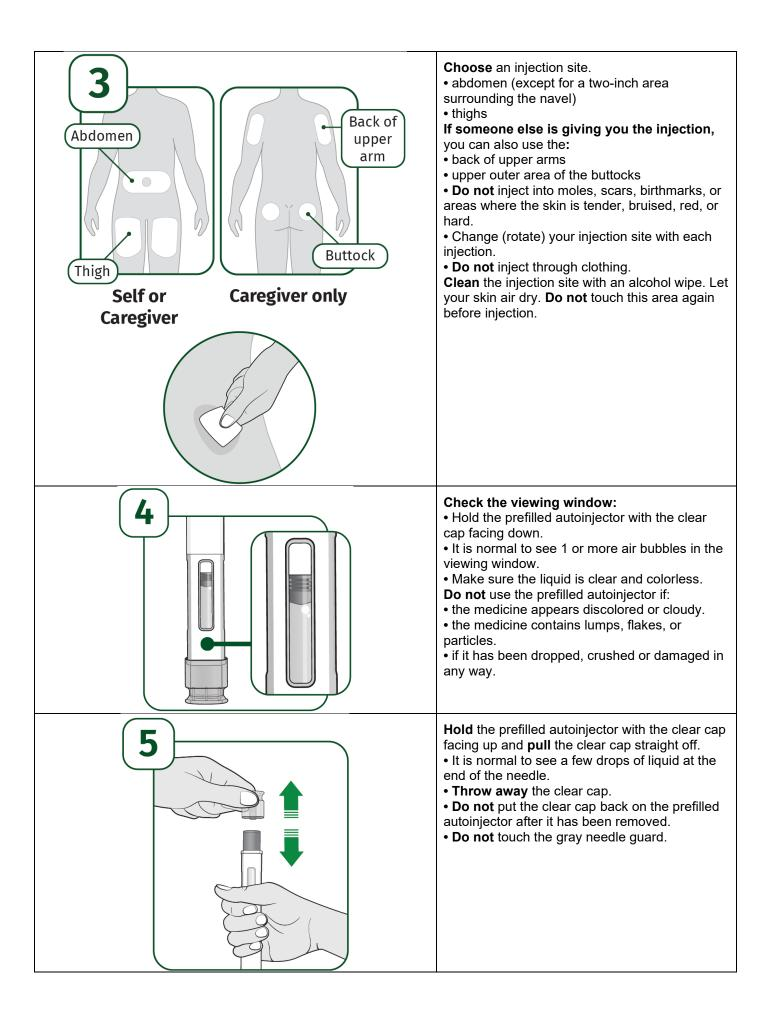
- Leave the prefilled autoinjector in the carton at room temperature for **30 minutes** before injecting.
- **Do not** remove the clear cap while allowing the prefilled autoinjector to reach room temperature.
- **Do not** warm the prefilled autoinjector in any other way. For example, **do not** warm it in a microwave, in hot water, or in direct sunlight.

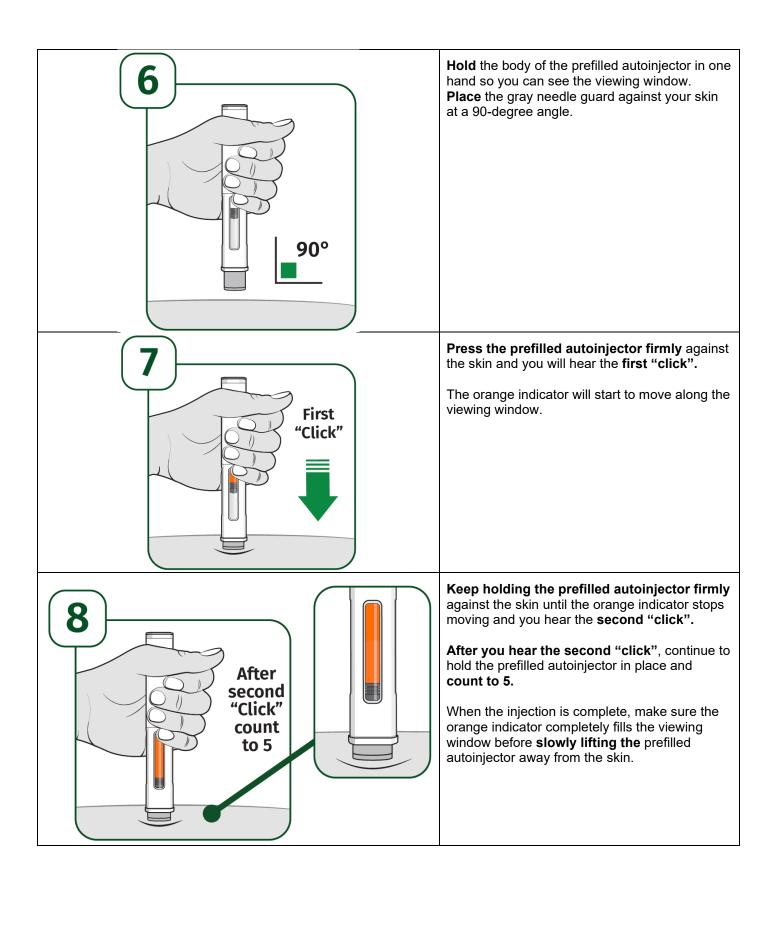


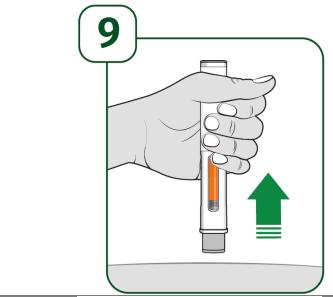
Check the expiration date on the prefilled autoinjector label. **Do not** use the prefilled autoinjector if the expiration date has passed. Place the following supplies on a clean, flat surface:

- 1 single-dose UDENYCA prefilled autoinjector
- 1 alcohol wipe (not included)
- 1 cotton ball or gauze pad (not included)
- 1 sharps disposal container (not included).
 See "How should I throw away (dispose of) the used UDENYCA prefilled autoinjector?" in step 10.

Wash and dry your hands.







The gray needle guard will cover the needle tip. If the viewing window is not completely filled by the orange indicator or if there are more than a few drops of liquid on the injection site, contact your healthcare provider right away. You may not have received your full dose.

After completing the injection, place a cotton ball or gauze pad over the injection site.

- Do not rub the injection site.
- Slight bleeding at the injection site is normal.



How should I throw away (dispose of) the used UDENYCA prefilled autoinjector?

- Put your used prefilled autoinjector in a FDAcleared sharps disposal container right away after use. Do not throw away (dispose of) prefilled autoinjectors in the household trash.
- If you do not have a FDA-cleared sharps disposal container, you may use a household container that is:
 - o made of a heavy-duty plastic,
 - can be closed with a tight-fitting, punctureresistant lid, without sharps being able to come out,
 - upright and stable during use,
 - o leak-resistant, and
 - properly labeled to warn of hazardous waste inside the container.
- When your sharps disposal container is almost full, you will need to follow your community guidelines for the right way to dispose of your sharps disposal container. There may be state or local laws about how you should throw away used prefilled autoinjectors. For more information about safe sharps disposal, and for specific information about sharps disposal in the state that you live in, go to the FDA's website at: http://www.fda.gov/safesharpsdisposal.
- Do not dispose of your used sharps disposal container in your household trash unless your community guidelines permit this. Do not reuse the prefilled autoinjector. Do not recycle your used sharps disposal container.

Important: Always keep the sharps disposal container out of reach of children.

• The clear cap, alcohol swab, cotton ball or gauze pad, and packaging may be placed in your household trash.

Manufactured by: Coherus BioSciences, Inc., Redwood City California 94065-1442 U.S. License No. 2023 ©2023 Coherus BioSciences, Inc. All rights reserved.



For more information, go to www.UDENYCA.com, or call 1-800-4UDENYCA (1-800-483-3692)

PMD-0175, Rev.00